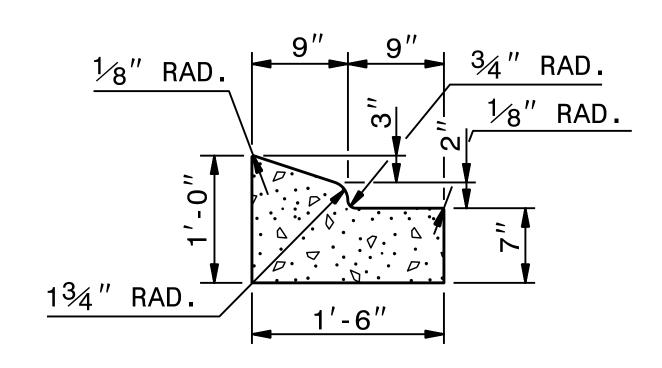
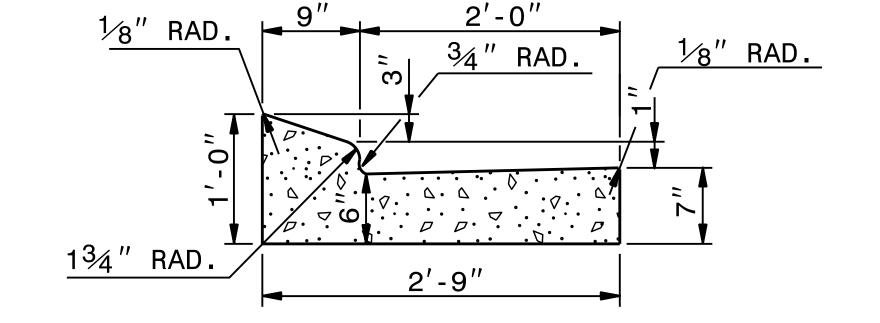
PROJECT REFERENCE NO.



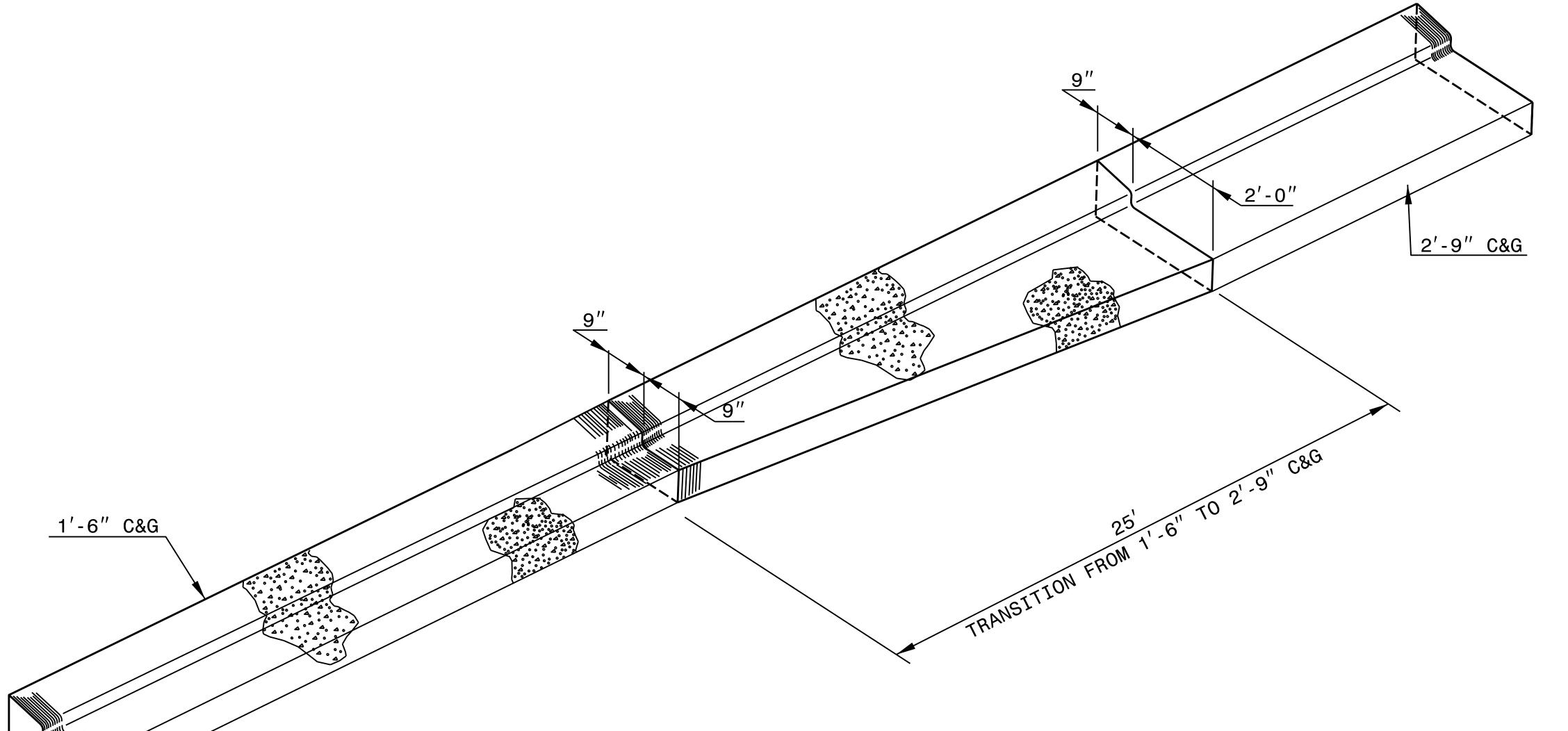



NOTE: SEE STD. DWG. 846.01 FOR ADDITIONAL CURB AND GUTTER INFORMATION.

> SEE ROADWAY PLANS FOR LOCATION OF CURB TRANSITION.

1'-6" CURB AND GUTTER

2'-9" CURB AND GUTTER





ISOMETRIC VIEW OF TRANSITIONING CURB & GUTTER

DOCUMENT NOT CONSIDERED FINAL UNLESS ALL SIGNATURES COMPLETED

CONTRACT STANDARDS
AND DEVELOPMENT UNIT
Office 919-707-6950 FAX 919-250-4119

DETAIL OF 1'-6"
TO 2'-9" CURB & GUTTER
TRANSITION SECTION

ORIGINAL BY:	T.S.SPELL	DATE: <u>NOV. 26, 2001</u>
MODIFIED BY:	T.S.SPELL	DATE: <u>JAN. 23, 2007</u>
CHECKED BY:		DATE:
ETLE CDEC	DS174 /usp/dotails/sta	nd/catrancit dan